## **MAMS Teacher STAR Instructions**

Teacher/Administrators should have all student passwords in a PDF (DO NOT PRINT THIS OUT- Due to privacy)

The link below is to a pdf that includes Pretest Instructions and a script for what you should say about the Star Math test. <a href="https://goo.gl/DM3Jf7">https://goo.gl/DM3Jf7</a>

The link below is to a pdf that includes Pretest Instructions and a script for what you should say about the Star Reading test. <a href="https://goo.gl/ISTWhx">https://goo.gl/ISTWhx</a>

There is a point in the student login process where they are waiting for their teacher to enter the monitor password.

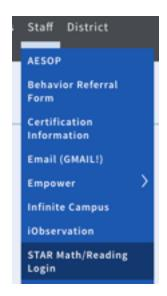
Teachers will need to go to each device and enter in this monitor password. <u>Do NOT</u> let the students know this password. It is confidential. The monitor password is: admin

## **Running a Report on Your Students**

1. Open a browser on your device.

Go to the MAMS website.

Hover your cursor arrow over the Staff menu and click on STAR Reading/Math Login at the bottom of the menu.

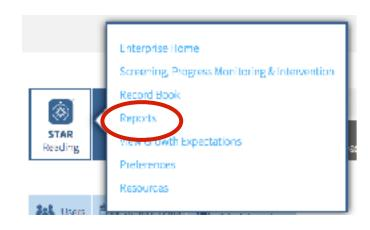


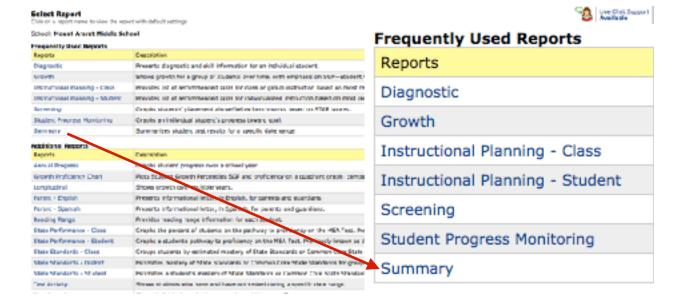
2. Click Log in as a Teacher/Administrator.

Use your username that is first initial last name. ex. Jsmith for John Smith. You will use the pw you set up recently during your initial log in.



- 2. On the Home page, select either the STAR Reading or STAR Math and a window will appear. Click on Reports.
- 3. A window with a list of various reports will appear. I would recommend you use **Summary** that is found at the bottom of the **Frequently Used Reports** list.





4. Complete the Report form. Then, click the **View Report** button located at the top and bottom of the window.

View Report

5. You should then be viewing your summary report.

